

### Ultra-Fast Recovery Rectifier Diodes

#### **Features**

- Super-fast recovery time for high efficiency
- Glass passivated chip junction
- Low leakage current
- High forward surge capability

### **Typical Application**


For use in high frequency rectification and freewheeling application in switching mode converters and inverters for consumer ,computer and telecommunication.

#### **Mechanical Data**

Package: TO-220AB
 Molding compound meets UL 94 V-0 flammability rating,RoHS-compliant

 Terminals: Tin plated leads, solderable per J-STD-002 and JESD22-B102

Polarity: Color Band denotes cathode end



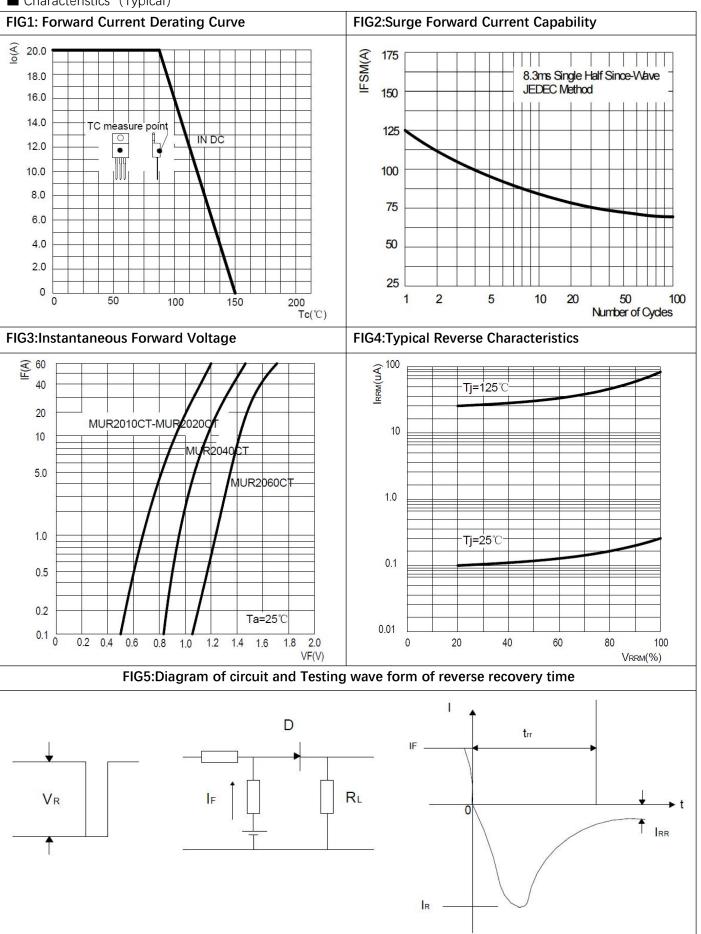
■ Maximum Ratings (Ta=25°C Unless otherwise specified)

DADAMETED	Cumbal	Unit	Conditions		MUR-CT					
PARAMETER	Symbol				2010	2015	2020	2040	2060	
Repetitive Peak Reverse Voltage	VRRM	V			100	150	200	400	600	
	Ю	А	60Hz sine wave,R-load	With heatsink Tc =90°C	20					
Average Forward Current				Without heatsink Tc =25℃	5					
Surge(Nonrepetitive)Forward Current	IFSM	Α	60HZ sine wave, 1 cycle, Ta=25℃		125					
Current Squared Time	l²t	A²s	1ms≤t<8.3ms Tj=25℃,Rating of per diode		65					
Storage Temperature	Tstg	င			-55 ~ +150					
Junction Temperature	Tj	°C		-55 ~ +150						

## Electrical Characteristics (Ta=25°C Unless otherwise specified)

PARAMETER	Cymbol	Unit	Conditions		MUR-CT				
PARAIVIETER	Symbol				2010	2015	2020	2040	2060
Peak Forward Voltage	V <sub>FM</sub>	V	IFM=1	10A	0.975		1.3	1.7	
Peak Reverse Current	IRRM1	μA	VRM=VRRM	Ta=25℃			10		
	IRRM2			Ta=125℃			500		
Maximum reverse recovery time	Trr	ns	I <sub>F</sub> =0.5A,I <sub>R</sub> =1.0A,I <sub>rr</sub> =0.25A		35			50	
Thermal Resistance	RθJ-C	RθJ-C	Between junction and case				2.0		

#### ■ Characteristics (Typical)

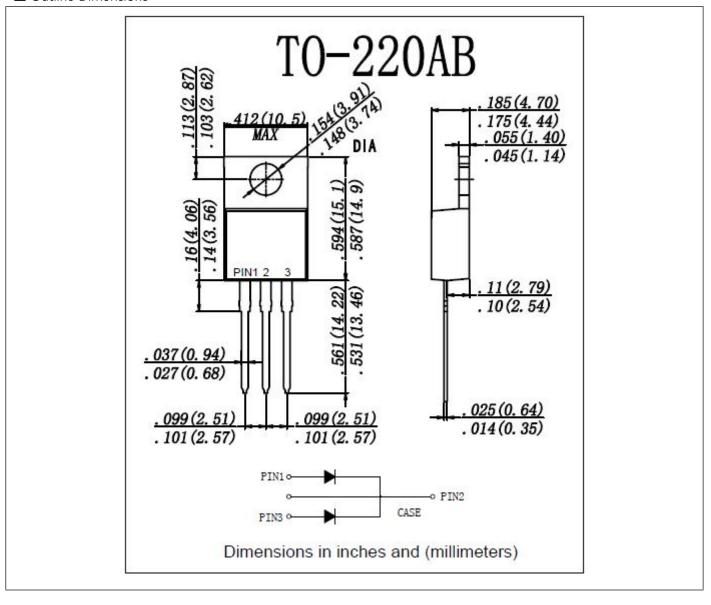




### ■ Ordering Information (Example)

PREFERED	PACKAGE CODE	MINIMUM PACKAGE(pcs)	INNER BOX QUANTITY(pcs)	OUTER CARTON QUANTITY(pcs)	DELIVERY MODE	
MUR1010CT~MUR1060CT	TO-220AB	50	1000	5000	Tube	

#### ■ Outline Dimensions





## IMPORTANT NOTICE AND DISCLAIMER

AM RESERVES THE RIGHT TO MAKE CHANGES TO ALL PRODUCT, PRODUCT SPECIFICATIONS AND DATA WITHOUT NOTICE TO IMPROVE RELIABILITY, FUNCTION OR DESIGN OR OTHERWISE. CUSTOMERS SHOULD OBTAIN AND CONFIRM THE LATEST PRODUCT INFORMATION AND SPECIFICATIONS BEFORE FINAL DESIGN PURCHASE OR USE.

AM disclaim any and all liability for any errors, inaccuracies or incompleteness contained in any datasheet or in any other disclosure relating to any product.

All information are provided as-is, even it has qualified by the AEC-Q101 which satisfy industrial application requirement, except as expressly stated in this data sheet is applied for automotive grade, AM make no warranties, representation or guarantee, whether express, implied or statutory, including, without limitation, regarding any merchantability, satisfactory quality, or fitness for a particular purpose with respect to AM.

Am does not assume any liability or compensation for any application assistance or customer product design, and make no warranty or accept any liability with products, which are purchased or used for any unintended or unauthorized application.

Except as expressly indicated in writing, AM products are not designed for use in medical, life-saving, or lifesustaining applications or for any other application in which the failure of the AM product could result in personal injury or death. Customers using or selling AM products not expressly indicated for use in such applications do so at their own risk. Please contact authorized AM personnel to obtain written terms and conditions regarding products designed for such applications.

No license, express or implied, by estoppel or otherwise, to any intellectual property rights is granted by this document or by any conduct of AM. Product names and markings noted herein may be trademarks of their respective owners.